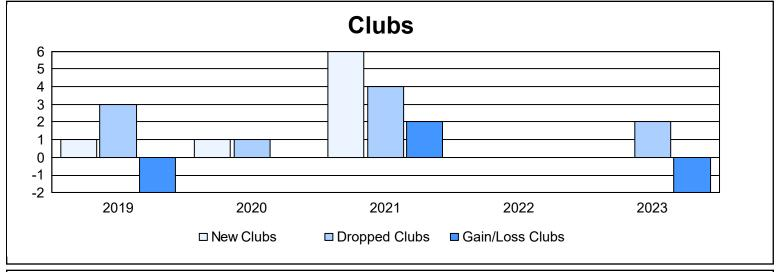
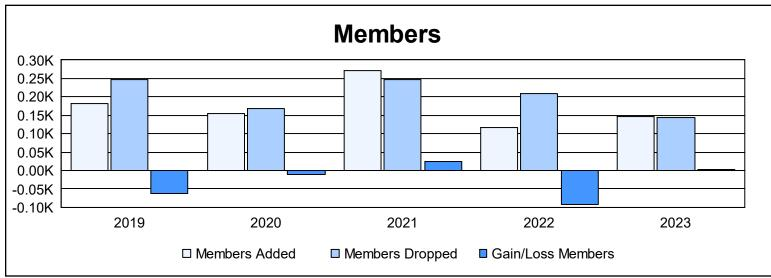
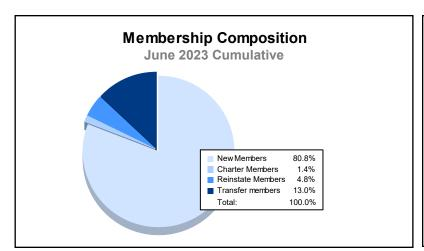
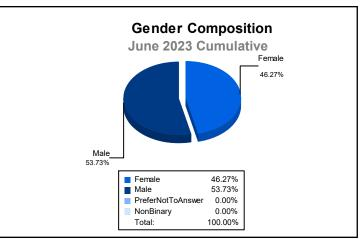
District 201Q2 As of June 2023 Cumulative

Year	New Clubs	Dropped Clubs	Gain/ Loss Clubs	New Members	Charter Members	Reinstate Members	Transfer Members	Total Member Added	Total Members Dropped	Gain/ Loss Members
2018-2019	1	3	-2	131	27	8	17	183	246	-63
2019-2020	1	1	0	83	17	35	20	155	167	-12
2020-2021	6	4	2	130	102	8	32	272	247	25
2021-2022	0	0	0	89	5	10	14	118	210	-92
2022-2023	0	2	-2	118	2	7	19	146	144	2
Average	2	2	0	110	31	14	20	175	203	-28









MBR0065 Page 2 of 2 9/8/2023 4:12:05PM